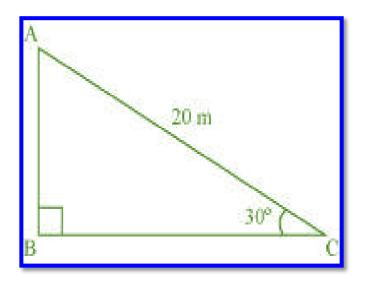
# **Mathematics**

(Chapter – 9) (Some Applications of Trigonometry)
(Class – X)

# Exercise 9.1

# **Question 1:**

A circus artist is climbing a 20 m long rope, which is tightly stretched and tied from the top of a vertical pole to the ground. Find the height of the pole, if the angle made by the rope with the ground level is  $30^{\circ}$ .



# Answer 1:

It can be observed from the figure that AB is the pole.

In ΔABC,

$$\frac{AB}{AC} = \sin 30^{\circ}$$

$$\frac{AB}{20} = \frac{1}{2}$$


$$AB = \frac{20}{2} = 10$$

Therefore, the height of the pole is 10 m.

# **Question 2:**

A tree breaks due to storm and the broken part bends so that the top of the tree touches the ground making an angle 30 ° with it. The distance between the foot of the tree to the point where the top touches the ground is 8 m. Find the height of the tree.

# Answer 2:



Let AC was the original tree. Due to storm, it was broken into two parts. The broken part A'B is making 30° with the ground.

In 
$$\Delta A' BC$$
, 
$$\frac{BC}{A' C} = \tan 30^{\circ}$$
$$\frac{BC}{8} = \frac{1}{\sqrt{3}}$$
$$BC = \left(\frac{8}{\sqrt{3}}\right) m$$
$$\frac{A' C}{A' B} = \cos 30^{\circ}$$
$$\frac{8}{A' B} = \frac{\sqrt{3}}{2}$$
$$A' B = \left(\frac{16}{\sqrt{3}}\right) m$$

Height of the tree = A'B + BC

$$= \left(\frac{16}{\sqrt{3}} + \frac{8}{\sqrt{3}}\right) m = \frac{24}{\sqrt{3}} m$$
$$= 8\sqrt{3} m$$

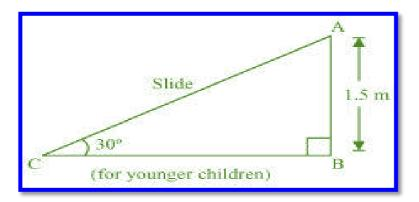
Hence, the height of the tree is  $8\sqrt{3}$  m.

# **Question 3:**

A contractor plans to install two slides for the children to play in a park. For the children below the age of 5 years, she prefers to have a slide whose top is at a height of  $1.5 \, \text{m}$ , and is inclined at an angle of  $30 \, ^{\circ}$  to the ground, where as for the elder children she wants to have a steep side at a height of  $3 \, \text{m}$ , and inclined at an angle of  $60 \, ^{\circ}$  to the ground. What should be the length of the slide in each case?

# Answer 3:

It can be observed that AC and PR are the slides for younger and elder children respectively.

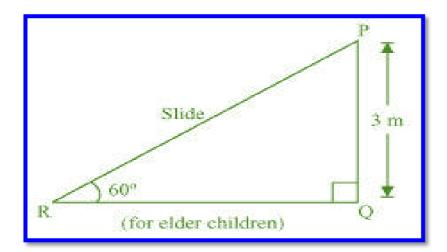


In ΔABC,

$$\frac{AB}{AC} = \sin 30^{\circ}$$

$$\frac{1.5}{AC} = \frac{1}{2}$$

$$AC = 3 \text{ m}$$



$$\frac{PQ}{PR} = \sin 60$$

$$\frac{3}{PR} = \frac{\sqrt{3}}{2}$$

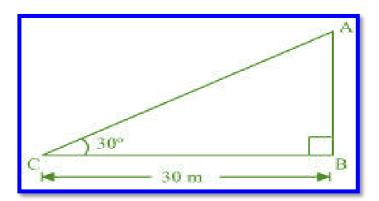
$$PR = \frac{6}{\sqrt{3}} = 2\sqrt{3} \text{ m}$$

Therefore, the lengths of these slides are 3 m and  $2\sqrt{3}$  m.

# Question 4:

The angle of elevation of the top of a tower from a point on the ground, which is 30 m away from the foot of the tower is 30°. Find the height of the tower.

#### Answer 4:



Let AB be the tower and the angle of elevation from point C (on ground) is 30°. In  $\Delta ABC$ ,

$$\frac{AB}{BC} = \tan 30^{\circ}$$

$$\frac{AB}{30} = \frac{1}{\sqrt{3}}$$

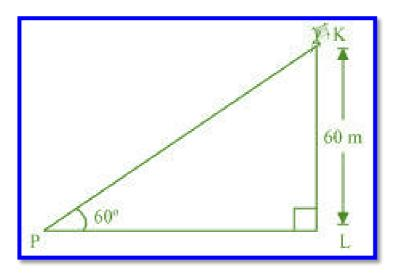
$$AB = \frac{30}{\sqrt{3}} = 10\sqrt{3} \text{ m}$$

Therefore, the height of the tower is  $10\sqrt{3}$  m.

# **Question 5:**

A kite is flying at a height of 60 m above the ground. The string attached to the kite is temporarily tied to a point on the ground. The inclination of the string with the ground is 60°. Find the length of the string, assuming that there is no slack in the string.

# Answer 5:



Let K be the kite and the string is tied to point P on the ground.

In ΔKLP,

$$\frac{KL}{KP} = \sin 60^{\circ}$$

$$\frac{60}{KP} = \frac{\sqrt{3}}{2}$$

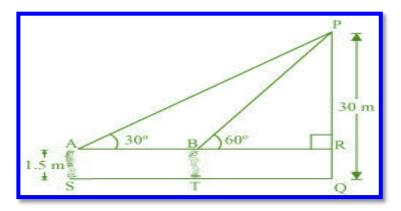
$$KP = \frac{120}{\sqrt{3}} = 40\sqrt{3} \text{ m}$$

Hence, the length of the string is  $40\sqrt{3}$  m.

# **Question 6:**

A 1.5 m tall boy is standing at some distance from a 30 m tall building. The angle of elevation from his eyes to the top of the building increases from 30° to 60° as he walks towards the building. Find the distance he walked towards the building.

# Answer 6:



Let the boy was standing at point S initially. He walked towards the building and reached at point T. It can be observed that

PR = PQ - RQ  
= 
$$(30 - 1.5)$$
 m =  $28.5$  m =  $\frac{57}{2}$  m

In ΔPAR,

$$\frac{PR}{AR} = \tan 30^{\circ}$$

$$\frac{57}{2AR} = \frac{1}{\sqrt{3}}$$

$$AR = \left(\frac{57}{2}\sqrt{3}\right)m$$

In ΔPRB,

$$\frac{PR}{BR} = \tan 60^{\circ}$$

$$\frac{57}{2 \text{ BR}} = \sqrt{3}$$

$$BR = \frac{57}{2\sqrt{3}} = \left(\frac{19\sqrt{3}}{2}\right)m$$

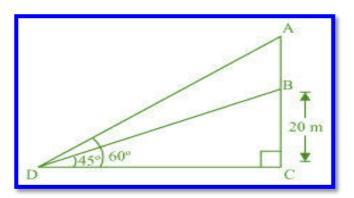
ST = AB  
= AR - BR = 
$$\left(\frac{57\sqrt{3}}{2} - \frac{19\sqrt{3}}{2}\right)$$
 m  
=  $\left(\frac{38\sqrt{3}}{2}\right)$  m =  $19\sqrt{3}$  m

Hence, he walked  $19\sqrt{3}$  m towards the building.

# **Question 7:**

From a point on the ground, the angles of elevation of the bottom and the top of a transmission tower fixed at the top of a 20 m high building are 45° and 60° respectively. Find the height of the tower.

# Answer 7:



Let BC be the building, AB be the transmission tower, and D be the point on the ground from where the elevation angles are to be measured. In  $\Delta BCD$ ,

$$\frac{BC}{CD} = \tan 45^{\circ}$$

$$\frac{20}{CD} = 1$$

$$CD = 20 \text{ m}$$
In  $\triangle ACD$ ,

$$\frac{AC}{CD} = \tan 60^{\circ}$$

$$\frac{AB + BC}{CD} = \sqrt{3}$$

$$\frac{AB + 20}{20} = \sqrt{3}$$

$$AB = (20\sqrt{3} - 20) \text{ m}$$

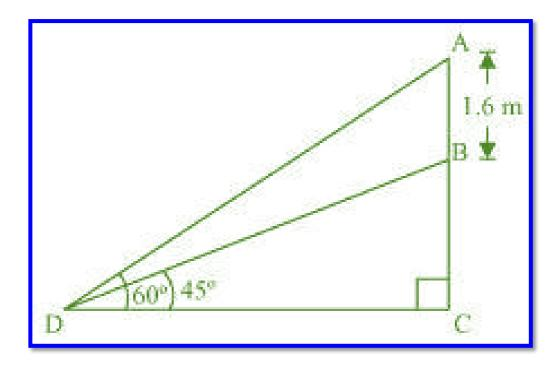
$$= 20(\sqrt{3} - 1) \text{ m}$$

Therefore, the height of the transmission tower is  $20(\sqrt{3}-1)$  m.

# **Question 8:**

A statue, 1.6 m tall, stands on a top of pedestal, from a point on the ground, the angle of elevation of the top of statue is  $60^{\circ}$  and from the same point the angle of elevation of the top of the pedestal is  $45^{\circ}$ . Find the height of the pedestal.

# **Answer 8:**



Let AB be the statue, BC be the pedestal, and D be the point on the ground from where the elevation angles are to be measured.

In ΔBCD,

$$\frac{BC}{CD} = \tan 45^{\circ}$$

$$\frac{BC}{CD} = 1$$
BC = CD
In  $\triangle ACD$ ,
$$\frac{AB + BC}{CD} = \tan 60^{\circ}$$

$$\frac{AB + BC}{BC} = \sqrt{3}$$

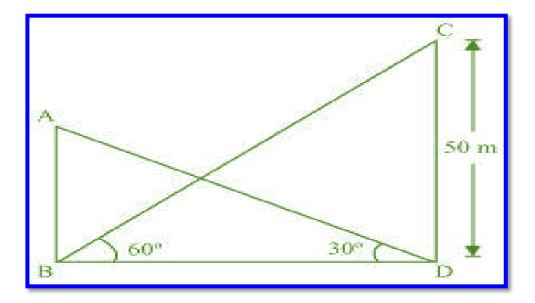
$$1.6 + BC = BC\sqrt{3}$$
BC  $(\sqrt{3} - 1) = 1.6$ 
BC =  $\frac{(1.6)(\sqrt{3} + 1)}{(\sqrt{3} - 1)(\sqrt{3} + 1)}$ 
=  $\frac{1.6(\sqrt{3} + 1)}{(\sqrt{3})^2 - (1)^2}$ 
=  $\frac{1.6(\sqrt{3} + 1)}{2} = 0.8(\sqrt{3} + 1)$ 

Therefore, the height of the pedestal is  $0.8(\sqrt{3} + 1)$  m.

#### Question 9:

The angle of elevation of the top of a building from the foot of the tower is 30° and the angle of elevation of the top of the tower from the foot of the building is 60°. If the tower is 50 m high, find the height of the building.

# Answer 9:



Let AB be the building and CD be the tower. In  $\Delta \text{CDB},$ 

$$\frac{CD}{BD} = \tan 60^{\circ}$$

$$\frac{50}{\mathrm{BD}} = \sqrt{3}$$

$$BD = \frac{50}{\sqrt{3}}$$

In ΔABD,

$$\frac{AB}{BD} = \tan 30^{\circ}$$

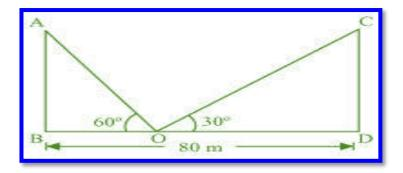
$$AB = \frac{50}{\sqrt{3}} \times \frac{1}{\sqrt{3}} = \frac{50}{3} = 16\frac{2}{3}$$

Therefore, the height of the building is  $16\frac{2}{3}$  m.

# **Question 10:**

Two poles of equal heights are standing opposite each other and either side of the road, which is 80 m wide. From a point between them on the road, the angles of elevation of the top of the poles are  $60^{\circ}$  and  $30^{\circ}$ , respectively. Find the height of poles and the distance of the point from the poles.

# Answer 10:



Let AB and CD be the poles and O is the point from where the elevation angles are measured.

In ΔABO,

$$\frac{AB}{BO} = \tan 60^{\circ}$$

$$\frac{AB}{BO} = \sqrt{3}$$

$$BO = \frac{AB}{\sqrt{3}}$$

In ΔCDO,

$$\frac{CD}{DO} = \tan 30^{\circ}$$

$$\frac{\text{CD}}{80 - \text{BO}} = \frac{1}{\sqrt{3}}$$

$$CD\sqrt{3} = 80 - BO$$

$$CD\sqrt{3} = 80 - \frac{AB}{\sqrt{3}}$$

$$CD\sqrt{3} + \frac{AB}{\sqrt{3}} = 80$$

Since the poles are of equal heights,

CD = AB  

$$CD\left[\sqrt{3} + \frac{1}{\sqrt{3}}\right] = 80$$

$$CD\left(\frac{3+1}{\sqrt{3}}\right) = 80$$

$$CD = 20\sqrt{3} \text{ m}$$

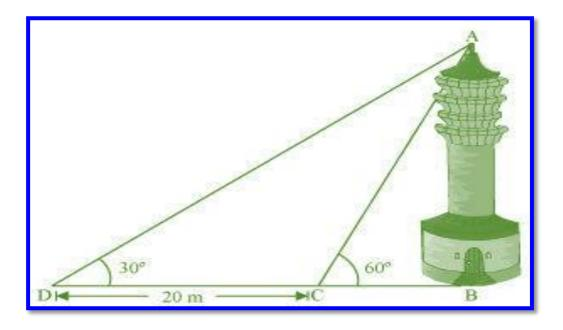
$$BO = \frac{AB}{\sqrt{3}} = \frac{CD}{\sqrt{3}} = \left(\frac{20\sqrt{3}}{\sqrt{3}}\right) \text{m} = 20 \text{ m}$$

$$DO = BD - BO = (80 - 20) m = 60 m$$

Therefore, the height of poles is  $20\sqrt{3}$  m and the point is 20 m and 60 m far from these poles.

#### Question 11:

A TV tower stands vertically on a bank of a canal. From a point on the other bank directly opposite the tower the angle of elevation of the top of the tower is 60°. From another point 20 m away from this point on the line joining this point to the foot of the tower, the angle of elevation of the top of the tower is 30°. Find the height of the tower and the width of the canal.



# Answer 11:

In ΔABC,

$$\frac{AB}{BC} = \tan 60^{\circ}$$

$$\frac{AB}{BC} = \sqrt{3}$$

$$BC = \frac{AB}{\sqrt{3}}$$

In ΔABD,

$$\frac{AB}{BD} = \tan 30^{\circ}$$

$$\frac{AB}{BC + CD} = \frac{1}{\sqrt{3}}$$

$$AB = 1$$

$$\frac{AB}{\frac{AB}{\sqrt{3}} + 20} = \frac{1}{\sqrt{3}}$$

$$\frac{AB\sqrt{3}}{AB + 20\sqrt{3}} = \frac{1}{\sqrt{3}}$$

$$3AB = AB + 20\sqrt{3}$$

$$2AB = 20\sqrt{3}$$

$$AB = 10\sqrt{3} \text{ m}$$

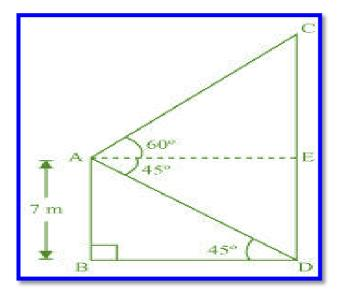
BC = 
$$\frac{AB}{\sqrt{3}} = \left(\frac{10\sqrt{3}}{\sqrt{3}}\right) m = 10 \text{ m}$$

Therefore, the height of the tower is  $10\sqrt{3}$  m and the width of the canal is 10 m.

# **Question 12:**

From the top of a 7 m high building, the angle of elevation of the top of a cable tower is 60° and the angle of depression of its foot is 45°. Determine the height of the tower.

# Answer 12:



Let AB be a building and CD be a cable tower.

In ΔABD,

$$\frac{AB}{BD} = \tan 45^{\circ}$$

$$\frac{7}{BD} = 1$$

$$BD = 7 \text{ m}$$

In ΔACE,

$$AC = BD = 7 \text{ m}$$

$$\frac{CE}{AE} = \tan 60^{\circ}$$

$$\frac{\text{CE}}{7} = \sqrt{3}$$

$$CE = 7\sqrt{3} m$$

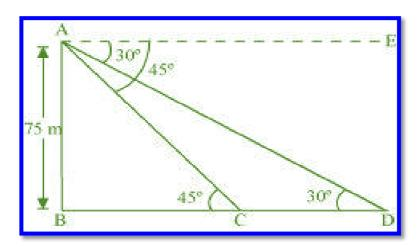
$$CD = CE + ED = (7\sqrt{3} + 7)m$$
$$= 7(\sqrt{3} + 1)m$$

Therefore, the height of the cable tower is  $7\big(\sqrt{3}+1\big)$  m.

# **Question 13:**

As observed from the top of a 75 m high lighthouse from the sea-level, the angles of depression of two ships are 30° and 45°. If one ship is exactly behind the other on the same side of the lighthouse, find the distance between the two ships.

# Answer 13:



Let AB be the lighthouse and the two ships be at point C and D respectively.

In ΔABC,

$$\frac{AB}{BC} = \tan 45^{\circ}$$

$$\frac{75}{BC} = 1$$

$$BC = 75 \text{ m}$$

In ΔABD,

$$\frac{AB}{BD} = \tan 30^{\circ}$$

$$\frac{75}{BC + CD} = \frac{1}{\sqrt{3}}$$

$$\frac{75}{75 + \text{CD}} = \frac{1}{\sqrt{3}}$$

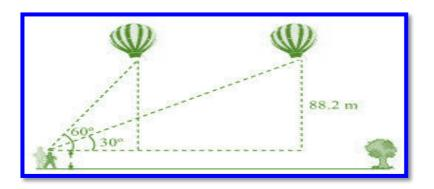
$$75\sqrt{3} = 75 + \text{CD}$$

$$75(\sqrt{3}-1)m = CD$$

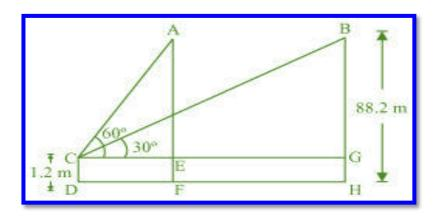
Therefore, the distance between the two ships is  $75(\sqrt{3}-1)$  m.

# **Question 14:**

A 1.2 m tall girl spots a balloon moving with the wind in a horizontal line at a height of 88.2 m from the ground. The angle of elevation of the balloon from the eyes of the girl at any instant is 60°. After some time, the angle of elevation reduces to 30°. Find the distance travelled by the balloon during the interval.



# Answer 14:



Let the initial position A of balloon change to B after some time and CD be the girl. In  $\Delta ACE$ ,

$$\frac{AE}{CE} = \tan 60^{\circ}$$

$$\frac{AF - EF}{CE} = \tan 60^{\circ}$$

$$\frac{88.2 - 1.2}{CE} = \sqrt{3}$$

$$\frac{87}{CE} = \sqrt{3}$$

$$CE = \frac{87}{\sqrt{3}} = 29\sqrt{3} \text{ m}$$
In  $\triangle BCG$ ,
$$\frac{BG}{CG} = \tan 30^{\circ}$$

$$\frac{88.2 - 1.2}{CG} = \frac{1}{\sqrt{3}}$$

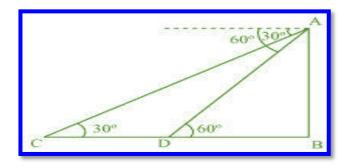
$$87\sqrt{3} \text{ m} = CG$$
Distance travelled by balloon = EG = CG - CE =  $\left(87\sqrt{3} - 29\sqrt{3}\right)$  m

# **Question 15:**

 $=58\sqrt{3} \text{ m}$ 

A straight highway leads to the foot of a tower. A man standing at the top of the tower observes a car as an angle of depression of  $30^{\circ}$ , which is approaching the foot of the tower with a uniform speed. Six seconds later, the angle of depression of the car is found to be  $60^{\circ}$ . Find the time taken by the car to reach the foot of the tower from this point.

# Answer 15:



Let AB be the tower.

Initial position of the car is  $\mathsf{C}$ , which changes to  $\mathsf{D}$  after six seconds.

In ΔADB,

$$\frac{AB}{DB} = \tan 60^{\circ}$$

$$\frac{AB}{DB} = \sqrt{3}$$

$$DB = \frac{AB}{\sqrt{3}}$$

In ΔABC,

$$\frac{AB}{BC} = \tan 30^{\circ}$$

$$\frac{AB}{BD + DC} = \frac{1}{\sqrt{3}}$$

$$AB\sqrt{3} = BD + DC$$

$$AB\sqrt{3} = \frac{AB}{\sqrt{3}} + DC$$

DC = AB
$$\sqrt{3}$$
 -  $\frac{AB}{\sqrt{3}}$  = AB $\left(\sqrt{3} - \frac{1}{\sqrt{3}}\right)$   
=  $\frac{2AB}{\sqrt{3}}$ 

Time taken by the car to travel distance DC=  $\left(i.e., \frac{2AB}{\sqrt{3}}\right)$  6 seconds Time taken by

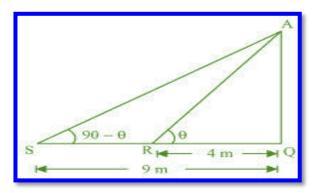
the car to travel distance DB  $\left(i.e., \, \frac{AB}{\sqrt{3}}\right) = \frac{6}{\frac{2AB}{\sqrt{3}}} \times \frac{AB}{\sqrt{3}}$ 

$$=\frac{6}{2}=3$$
 seconds

#### **Question 16:**

The angles of elevation of the top of a tower from two points at a distance of 4 m and 9 m. from the base of the tower and in the same straight line with it are complementary. Prove that the height of the tower is 6 m.

# Answer 16:



Let AQ be the tower and R, S are the points 4m, 9m away from the base of the tower respectively.

The angles are complementary. Therefore, if one angle is  $\theta$ , the other will be  $90-\theta$ . In  $\Delta AQR$ ,

$$\frac{AQ}{QR} = tan\theta$$

$$\frac{AQ}{4} = \tan\theta \qquad ...(i$$

In ΔAQS,

$$\frac{AQ}{SQ} = \tan(90 - \theta)$$

$$\frac{AQ}{9} = \cot \theta \qquad ...(ii)$$

On multiplying equations (i) and (ii), we obtain

$$\left(\frac{AQ}{4}\right)\left(\frac{AQ}{9}\right) = (\tan\theta) \cdot (\cot\theta)$$

$$\frac{AQ^2}{36} = 1$$

$$AQ^2 = 36$$

$$AQ = \sqrt{36} = \pm 6$$

However, height cannot be negative.

Therefore, the height of the tower is 6 m.